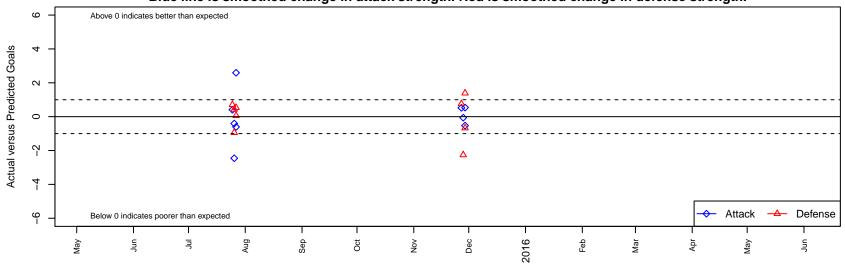
## **West Coast FC B99**

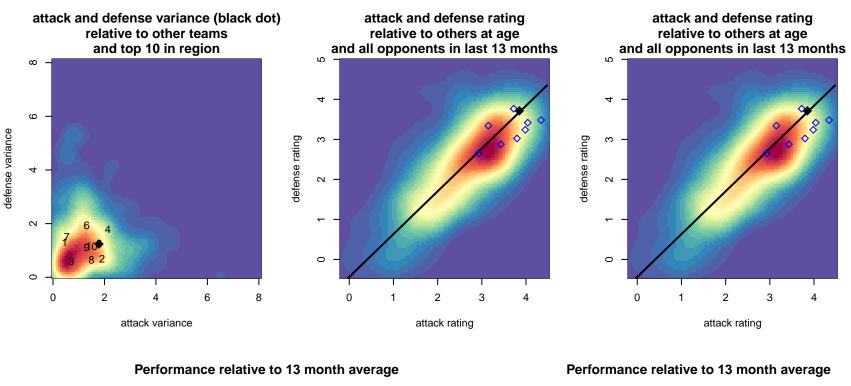
Mission Viejo, CAS B99 total strength=1891 attack=46.93 defense=40.98 notes= Kirsch 2014; Armour 2015 alt names used: WEST COAST FC ARMOUR (CAS) WEST COAST FC ARMOUR (CAS) Venues played: 2015 Surf Cup Gold U16 2015 Surf College Showcase Seaside Showcas

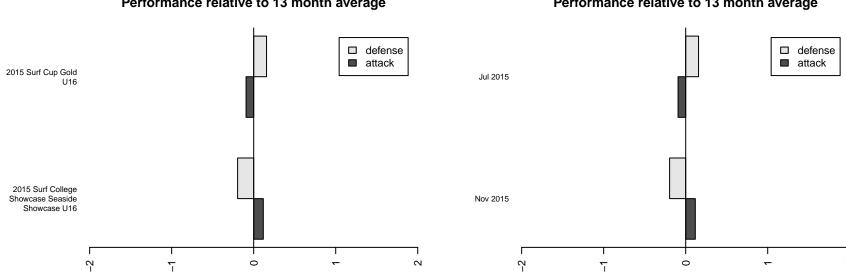
West Coast FC B99

Dots are actual minus expected GF (blue circles) and GA (red triangles).

Blue line is smoothed change in attack strength. Red is smoothed change in defense strength.

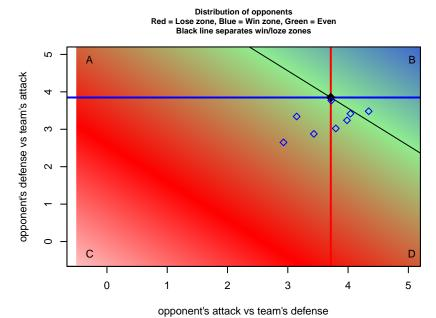






average number of goals per game relative to expected

average number of goals per game relative to expected



olot. A=Neither has attack advantage, B=Opponent has both attack and defense advantage, C=Opponent has both attack and defense disadvantage, D=Both have

date	home		away		venue	pred.home	pred.away
2015–11–29	San Diego Surf SC Aguilar B99	2	West Coast FC B99	2	2015 Surf College Showcase Seaside Showc	1.33	1.46
2015-11-29	West Coast FC B99	1	Fullerton Rangers White B99	0	2015 Surf College Showcase Seaside Showc	1.53	1.39
2015–11–28	West Coast FC B99	1	Nomads SC B99	3	2015 Surf College Showcase Seaside Showc	1.06	0.74
2015–11–27	LA Premier B99	1	West Coast FC B99	2	2015 Surf College Showcase Seaside Showc	1.76	1.48
2015-07-27	Stockton Monarcas FC Academy B99	0	West Coast FC B99	1	2015 Surf Cup Gold U16	0.53	1.60
2015-07-27	MVLA SC Jaguars Blue B99	1	West Coast FC B99	5	2015 Surf Cup Gold U16	1.06	2.41
2015-07-26	West Coast FC B99	1	SMC Star Academy B99	0	2015 Surf Cup Gold U16	3.46	0.43
2015-07-26	West Coast FC B99	2	MVLA SC Jaguars Blue B99	2	2015 Surf Cup Gold U16	2.41	1.06
2015-07-25	West Coast FC B99	3	Hawaii Rush 00 Nike B99	0	2015 Surf Cup Gold U16	2.59	0.71